

Convert your existing fireplace or incorporate it into the design of your new build.





The beauty of Jetmaster

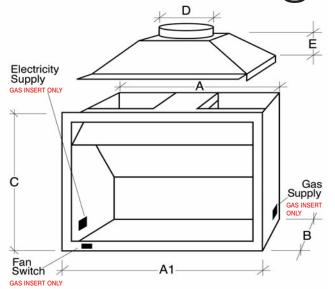
The Jetmaster system provides brilliant radiant heat from a super efficient fire that is designed to draw perfectly. At the same time it uses heat from the back of the fire, that would otherwise be lost, to create convected heat.

CONVERT YOUR EXISTING FIREPLACE OR INCORPORATE IT INTO THE DESIGN OF YOUR NEW BUILD Convert your existing fireplace or incorporate it into your new build or renovation... and dramatically increase the efficiency and performance of your fireplace.



wood and gas fires!





Gas fires with more flame, more heat and more glow at the flick of a switch.

Jetmaster is constantly working on design and development to bring you the most realistic, efficient fires with a range of diverse styles to choose from. You can convert your existing fireplace, or simply install into a timber frame using the zero clearance option (you can download information from our website).

We currently offer an extensive range of open gas fire configurations - your choice of logs, coals, pebbles, topaz, double sided or freestanding units. The Jetmaster open fire is precision designed to draw beautifully.



JETMASTER UNIVERSAL*

, –							
	Α	ΑI	В	С	D	Е	
400	390	440	340	570	200	200	Wood & Gas
440	470	510	330	610	200	200	Wood & Gas
500	570	600	350	650	200	200	Wood & Gas
600	670	700	350	650	200	200	Wood & Gas
600 LOW	670	700	350	600	200	200	Wood & Gas
700SH	770	800	350	650	200	200	Wood & Gas
700SH LOW	770	800	350	600	200	200	Wood & Gas
700D	770	800	400	700	225	200	Wood & Gas
850	920	950	450	750	250	220	Wood & Gas
850 LOW	920	950	450	700	250	220	Wood & Gas
1050	1120	1150	500	800	300	240	Wood Only
1200	1250	1300	605	1020	250 +	400	Wood Only
1500	1550	1600	605	1020	300 +	400	Wood Only

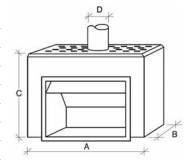
^{*}Requires installation into brickwork. For Zero Clearance dimensions, refer to Zero Clearance specifications.

†Requires 2 flue outlets (single flue option also available)

Jetmaster 850 Iron Bark Freestanding (gas fireplace

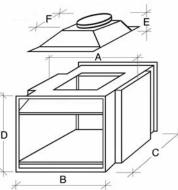
JETMASTER FREESTANDING

,					
	Α	В	С	D	
500	840	390	790	200	Wood & Gas
600	1000	390	810	200	Wood & Gas
700SF	H 1050	390	810	200	Wood & Gas
700D	1100	440	940	225	Wood & Gas
850	1200	490	983	250	Wood & Gas
1050	1400	550	1040	300	Wood Only



JETMASTER DOUBLE-SIDED

	А	D	C	D	E	- 1		1
700	850	800	610	700	220	345	Wood & Gas	
1050	1205	1150	610	770	233	415	Wood Only	





Jetmaster Gas Burners

Jetmaster offers you a comprehensive range of high variable flame burners designed to provide the perfect solution to your fireplace upgrade.



Deluxe CoalsWith black Spanish Front

Available:	
600 & 700	39Mj
850	72Mj



Topaz with Pebbles (also available with Coals and Logs)

Availa	ble:	
	700 & 850	39-55Mj



Ironbark LogsWith brass Spanish Front

Availab	le:	
	600 & 700	55Mj
	850	65Mj



Standard Coals
With Paris Front

Available:	
600,700 & 85	60 39M j



Super CoalsWith Standard Picket
Fence front

Available:	
600,700 & 850 7	72Mj



Federation 300
To fit existing period cast iron inserts

Available:		
	300	39Мј

Decorative fronts: Finish off your revamped fireplace with one of these stylish fronts



Spanish



Standard Castle



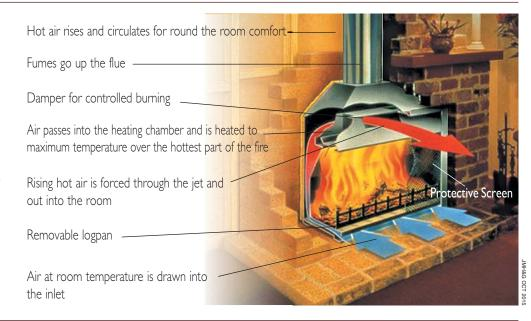
Modern



Paris

The Jetmaster Universal Insert

This is how it works... Cool air is drawn into the heating chamber, and as the air heats, it rises and is forced back out into the room (through a jet at the top of the unit), thus creating a convection process. The Insert also incorporates a damper control, which controls the burn rate, reducing heat loss and maximising overall efficiency, producing up to 5 times more heat than an average brick fireplace. A spark proof and child proof flush fitting hook-on screen is also available.



THE ONLY CHOICE IN WOOD AND GAS FIRES



JETMASTER HEAT & GLO

444 Swan St. Richmond Ph:1300 219 875

Email: info@jetmastervic.com.au Web: jetmastervic.com.au



PLEASE NOTE